

# T043S



## **BASE CABINET DIMENSIONS**

42" W x 21.5" D x 34.5" H

### **FEATURES**

- Solid wood frame & plywood panels
- Dovetail drawers and joints
- Soft closing doors & drawers

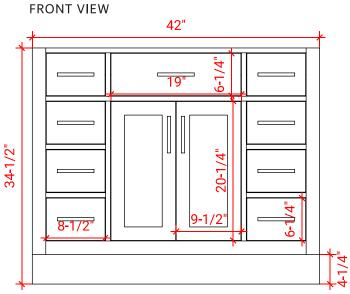
# HARDWARE FINISHES



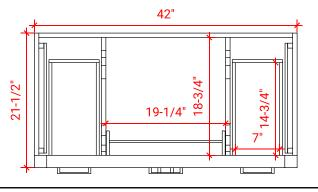
# AVAILABLE COLORS



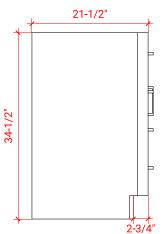
SIDE VIEW

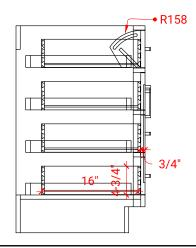






WWW.ARIELBATH.COM







## OVERALL DIMENSIONS

43" W x 22" D x 0.75" H

## COUNTERTOP OPTIONS



Carrara Marble CW2-043S-OVL-CT

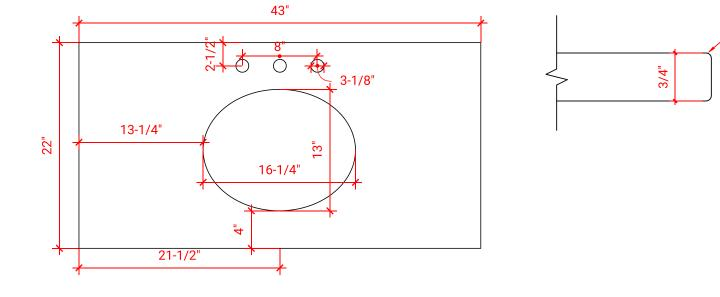
#### COUNTERTOP PLAN VIEW

### FEATURES

- Solid countertop with mitered edges & seams
- Undermount white oval sink
- Pre-drilled for 8" widespread faucet

#### INCLUDED

- Countertop
- Matching Backsplash
- Oval Sink



#### EDGE SIDE VIEW

• R2

THREE DIMENSIONAL COUNTERTOP VIEW

