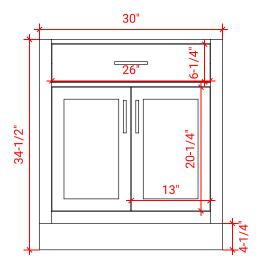


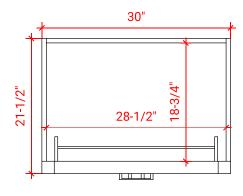
T031S



FRONT VIEW



PLAN VIEW



BASE CABINET DIMENSIONS

30" W x 21.5" D x 34.5" H

FEATURES

- Solid wood frame & plywood panels
- Dovetail drawers and joints
- Soft closing doors & drawers

HARDWARE FINISHES

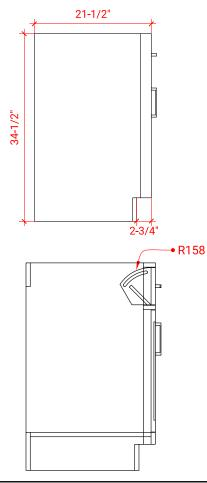


ack Chron

AVAILABLE COLORS



SIDE VIEW







OVERALL DIMENSIONS

30.5" W x 22" D x 1.5" H

COUNTERTOP OPTIONS





Carrara Marble CW-031S-REC-CT

White Quartz WQ-031S-REC-CT

COUNTERTOP PLAN VIEW

6-3/4"

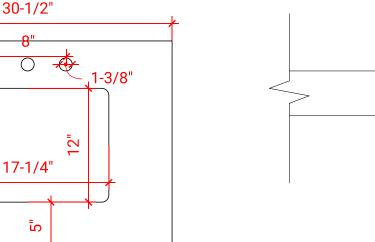
22"

FEATURES

- Solid countertop with mitered edges & seams
- Undermount white oval sink
- Pre-drilled for 8" widespread faucet

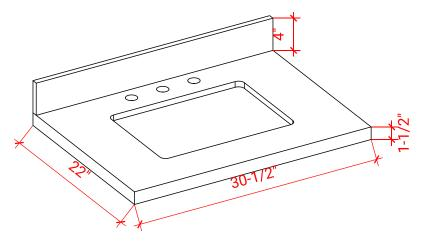
INCLUDED

- Countertop
- Matching Backsplash
- Rectangle Sink



THREE DIMENSIONAL COUNTERTOP VIEW

15-1/4"





EDGE SIDE VIEW

