



BASE CABINET DIMENSIONS

72" W x 21.5" D x 33.5" H

FEATURES

• Solid wood frame with engineered wood panels

SIDE VIEW

- Dovetail drawers and joints
- Soft closing doors & drawers

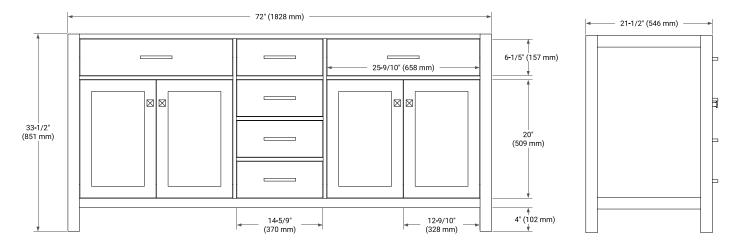
HARDWARE FINISHES



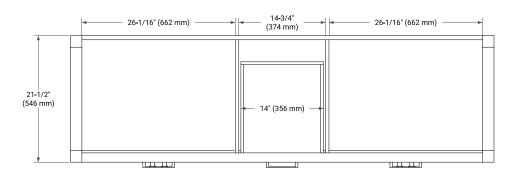
AVAILABLE COLORS

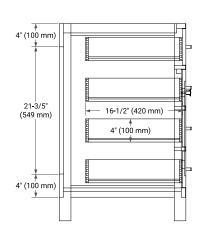


FRONT VIEW



PLAN VIEW







OVERALL DIMENSIONS

72.25" W x 22" D x 1.5" H

COUNTERTOP OPTIONS



Carrara White Quartz

FEATURES

- Solid countertop with mitered edges & seams
- Undermount white rectangular sink
- Pre-drilled for 8" widespread faucet

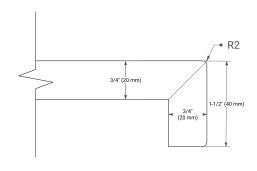
INCLUDED

- Countertop
- Matching Backsplash
- Rectangle Sinks

COUNTERTOP PLAN VIEW

72-1/4" (1835 mm) 2-1/2" (63.5 mm) 3" (204 mm) 1-3/8" (35 mm) 5-1/4" (133 mm) 5" (127 mm) 13-3/4" (350 mm)

EDGE SIDE VIEW



THREE DIMENSIONAL COUNTERTOP VIEW

