



### **BASE CABINET DIMENSIONS**

60" W x 21.5" D x 33.5" H

# **FEATURES**

- Solid wood frame with engineered wood panels
- Dovetail drawers and joints
- Soft closing doors & drawers

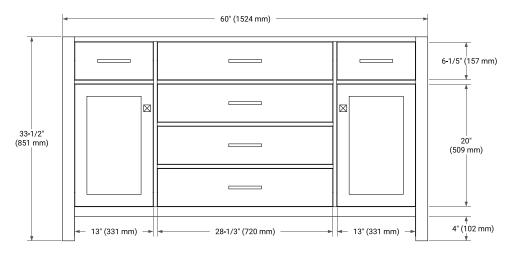
### HARDWARE FINISHES



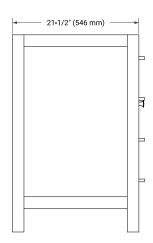
# **AVAILABLE COLORS**



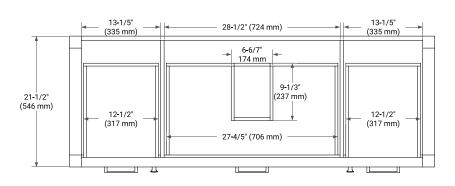


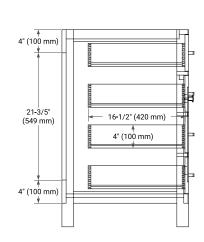


#### SIDE VIEW



### **PLAN VIEW**







# **OVERALL DIMENSIONS**

61" W x 22" D x 1.5" H

# **COUNTERTOP OPTIONS**





Carrara Marble

White Quartz

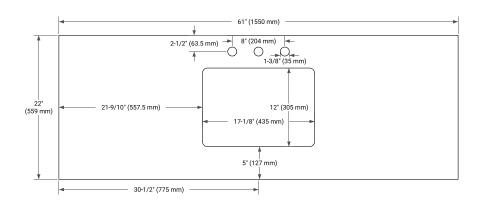
# **FEATURES**

- Solid countertop with mitered edges & seams
- Undermount white rectangular sink
- Pre-drilled for 8" widespread faucet

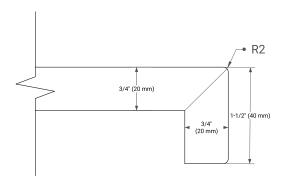
### **INCLUDED**

- Countertop
- Matching Backsplash
- Rectangle Sink

### COUNTERTOP PLAN VIEW



### **EDGE SIDE VIEW**



### THREE DIMENSIONAL COUNTERTOP VIEW

