



### **BASE CABINET DIMENSIONS**

60" W x 21.5" D x 33.5" H

# **FEATURES**

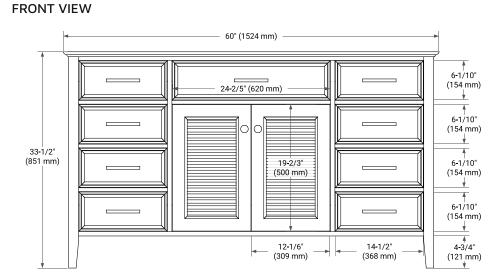
- Solid wood frame & plywood panels
- Dovetail drawers and joints
- Soft closing doors & drawers

### HARDWARE FINISHES

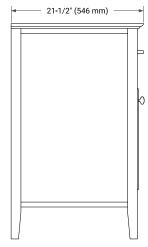


# **AVAILABLE COLORS**

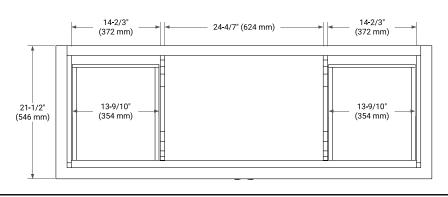


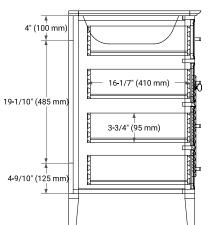






### **PLAN VIEW**







# **OVERALL DIMENSIONS**

61" W x 22" D x 0.75" H

### **COUNTERTOP OPTIONS**



Carrara Marble

# **FEATURES**

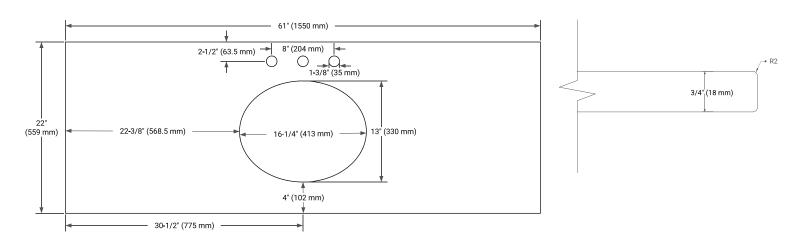
- Solid countertop with mitered edges & seams
- Undermount white oval sink
- Pre-drilled for 8" widespread faucet

### **INCLUDED**

- Countertop
- Matching Backsplash
- Oval Sink

### COUNTERTOP PLAN VIEW

# **EDGE SIDE VIEW**



# THREE DIMENSIONAL COUNTERTOP VIEW 4" (102 mm) 6" (1550 mm)