



BASE CABINET DIMENSIONS

60" W x 21.5" D x 33.5" H

FEATURES

- Solid wood frame & plywood panels
- Dovetail drawers and joints
- Soft closing doors & drawers

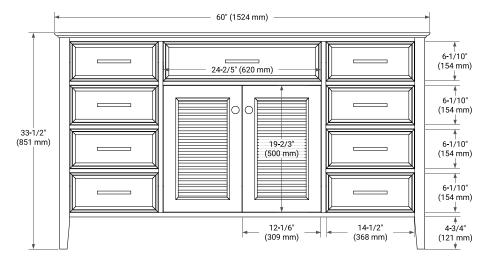
HARDWARE FINISHES



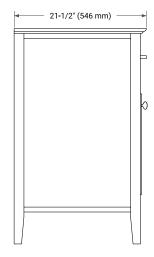
AVAILABLE COLORS



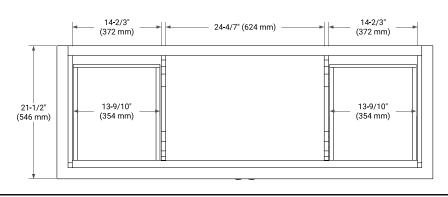




SIDE VIEW



PLAN VIEW



4" (100 mm) 19-1/10" (485 mm) 3-3/4" (95 mm)



OVERALL DIMENSIONS

61" W x 22" D x 1.5" H

COUNTERTOP OPTIONS





Carrara Marble

White Quartz

FEATURES

- Solid countertop with mitered edges & seams
- Undermount white oval sink
- Pre-drilled for 8" widespread faucet

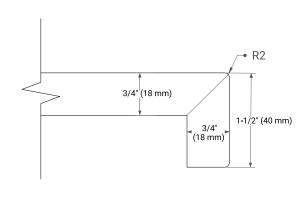
INCLUDED

- Countertop
- Matching Backsplash
- Oval Sink

COUNTERTOP PLAN VIEW

22" (559 mm) 22-3/8" (568.5 mm) 22-3/8" (775 mm) 30-1/2" (775 mm) 30-1/2" (775 mm)

EDGE SIDE VIEW



THREE DIMENSIONAL COUNTERTOP VIEW

