




### **BASE CABINET DIMENSIONS**

36" W x 21.5" D x 33.5" H

# **FEATURES**

- Solid wood frame & plywood panels
- Dovetail drawers and joints
- Soft closing doors & drawers

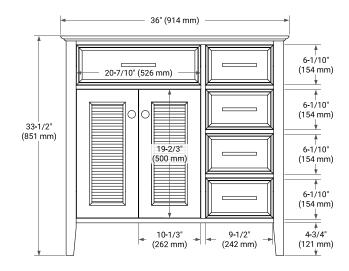
# HARDWARE FINISHES

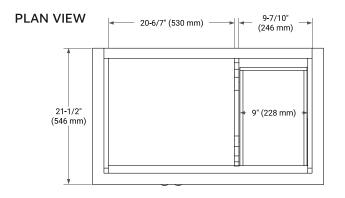


# **AVAILABLE COLORS**

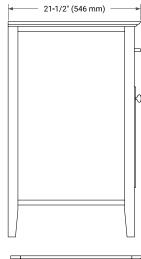


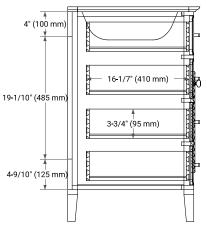
#### **FRONT VIEW**





# SIDE VIEW







#### **OVERALL DIMENSIONS**

37" W x 22" D x 1.5" H

#### **COUNTERTOP OPTIONS**





Carrara Marble

White Quartz

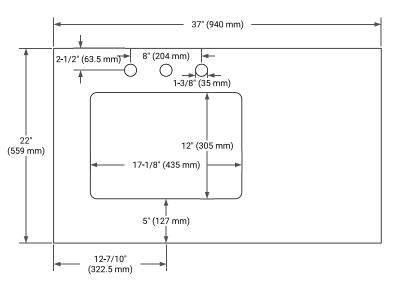
# **FEATURES**

- Solid countertop with mitered edges & seams
- Undermount white rectangular sink
- Pre-drilled for 8" widespread faucet

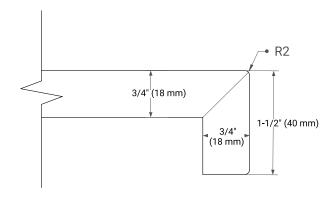
### **INCLUDED**

- Countertop
- Matching Backsplash
- Rectangle Sink

#### COUNTERTOP PLAN VIEW



#### **EDGE SIDE VIEW**



#### THREE DIMENSIONAL COUNTERTOP VIEW

