



### **BASE CABINET DIMENSIONS**

60" W x 21.5" D x 34.5" H

### **FEATURES**

- · Solid wood frame and Plywood
- · Soft-close system
- Dovetail construction
- · Stylish Slim Shaker Door
- · Pull-out inside drawer
- · Adjustable shelf

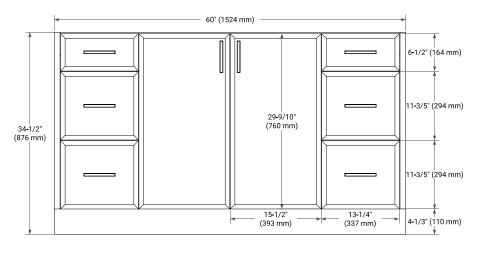
### **AVAILABLE COLORS**



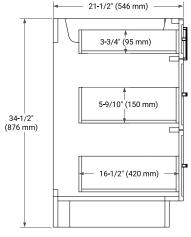
### HARDWARE FINISHES



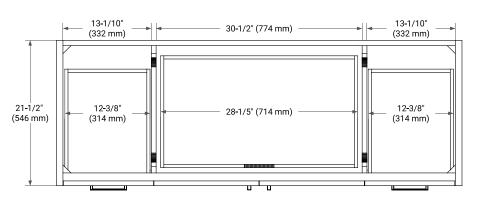
# FRONT VIEW

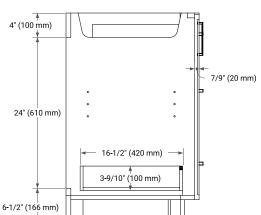


### SIDE VIEW



#### **PLAN VIEW**







## **OVERALL DIMENSIONS**

61" W x 22" D x 1.5" H

### **COUNTERTOP OPTIONS**





Carrara Marble

White Quartz

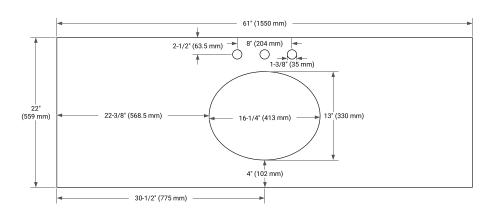
## **FEATURES**

- Solid countertop with mitered edges & seams
- Undermount white oval sink
- Pre-drilled for 8" widespread faucet

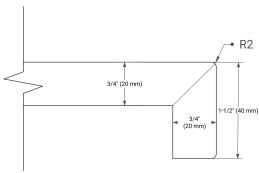
### **INCLUDED**

- Countertop
- Matching Backsplash
- Oval Sink

#### COUNTERTOP PLAN VIEW



### **EDGE SIDE VIEW**



### THREE DIMENSIONAL COUNTERTOP VIEW

