



BASE CABINET DIMENSIONS

54" W x 21.5" D x 34.5" H

FEATURES

- · Solid wood frame and Plywood
- Soft-close system
- · Dovetail construction
- Stylish Slim Shaker Door
- Pull-out inside drawer
- · Adjustable shelf

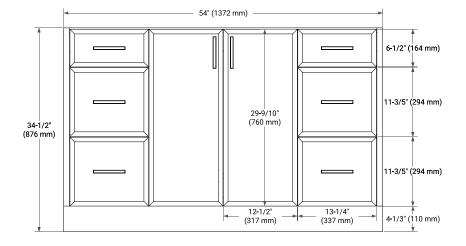
AVAILABLE COLORS



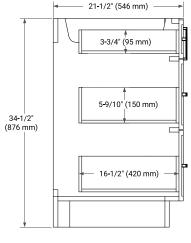
HARDWARE FINISHES



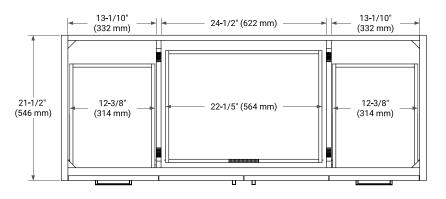
FRONT VIEW

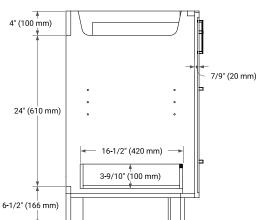


SIDE VIEW



PLAN VIEW







OVERALL DIMENSIONS

55" W x 22" D x 1.5" H

COUNTERTOP OPTIONS





Carrara Marble

White Quartz

FEATURES

- Solid countertop with mitered edges & seams
- Undermount white rectangular sink
- Pre-drilled for 8" widespread faucet

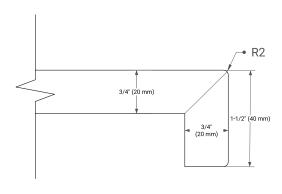
INCLUDED

- Countertop
- Matching Backsplash
- Rectangle Sink

COUNTERTOP PLAN VIEW

2-1/2" (63.5 mm) 8° (204 mm) 1-3/8" (35 mm) 12" (305 mm) 5" (127 mm) 5" (127 mm) 27-1/2" (698.5 mm)

EDGE SIDE VIEW



THREE DIMENSIONAL COUNTERTOP VIEW

