



BASE CABINET DIMENSIONS

60" W x 21.5" D x 34.5" H

FEATURES

- · Solid wood frame and Plywood
- Soft-close system
- · Dovetail construction
- Ample storage

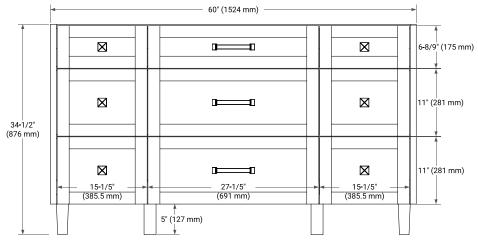
HARDWARE FINISHES



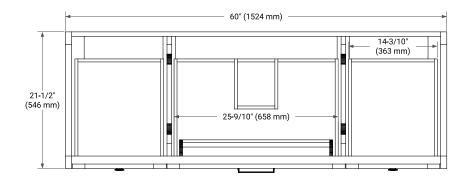
AVAILABLE COLORS



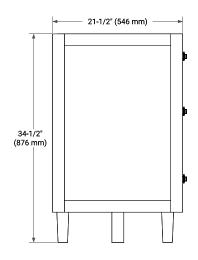
FRONT VIEW

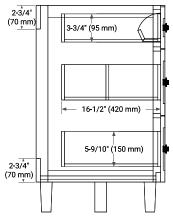


PLAN VIEW



SIDE VIEW







OVERALL DIMENSIONS

61" W x 22" D x 1.5" H

COUNTERTOP OPTIONS





Carrara Marble

White Quartz

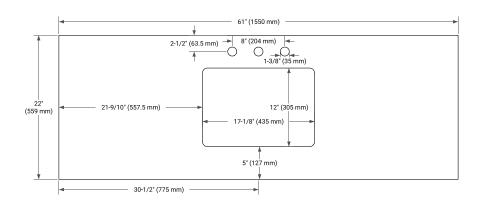
FEATURES

- Solid countertop with mitered edges & seams
- Undermount white rectangular sink
- Pre-drilled for 8" widespread faucet

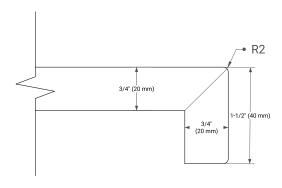
INCLUDED

- Countertop
- Matching Backsplash
- Rectangle Sink

COUNTERTOP PLAN VIEW



EDGE SIDE VIEW



THREE DIMENSIONAL COUNTERTOP VIEW

