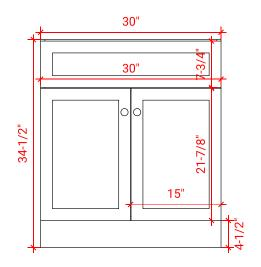


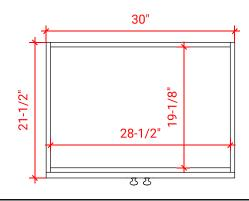
# F030S



#### FRONT VIEW



#### PLAN VIEW



## **BASE CABINET DIMENSIONS**

30" W x 21.5" D x 34.5" H

## FEATURES

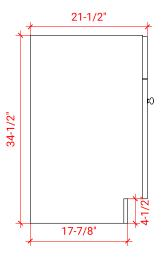
- Solid wood frame & plywood panels
- Dovetail drawers and joints
- Soft closing doors & drawers

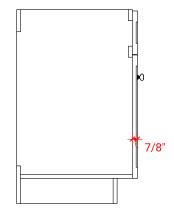
# HARDWARE FINISHES





### SIDE VIEW









## OVERALL DIMENSIONS

30.5" W x 22" D x 0.75" H

## COUNTERTOP OPTIONS



Carrara Marble CW2-030S-OVL-CT

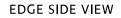
#### COUNTERTOP PLAN VIEW

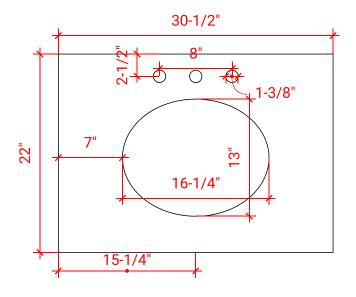
## FEATURES

- Solid countertop with mitered edges & seams
- Undermount white oval sink
- Pre-drilled for 8" widespread faucet

### INCLUDED

- Countertop
- Matching Backsplash
- Sink





#### THREE DIMENSIONAL COUNTERTOP VIEW

