

# **Q048S**




## **BASE CABINET DIMENSIONS**

48" W x 21.6" D x 34.5" H

## **FEATURES**

- Solid wood frame & plywood panels
- Dovetail drawers and joints
- Soft closing doors & drawers

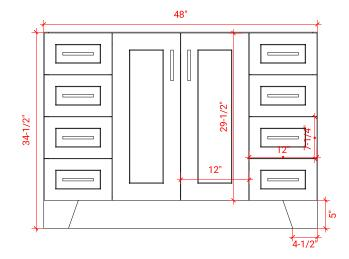
### HARDWARE FINISHES



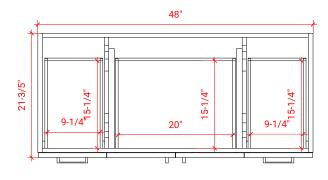
## **AVAILABLE COLORS**



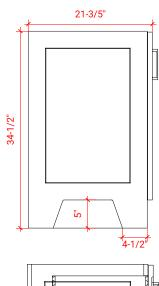
### **FRONT VIEW**

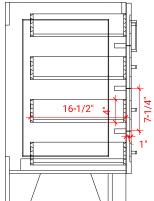


### **PLAN VIEW**



#### SIDE VIEW







### **OVERALL DIMENSIONS**

48.25" W x 22".D x 1.5" H

## **COUNTERTOP OPTIONS**



Carrara White Quartz CQ-048S-REC-CT

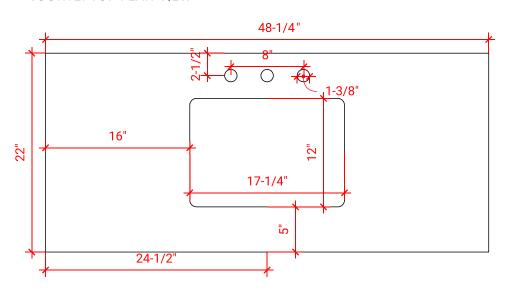
### **FEATURES**

- Solid countertop with mitered edges & seams
- Undermount white rectangular sink
- Pre-drilled for 8" widespread faucet

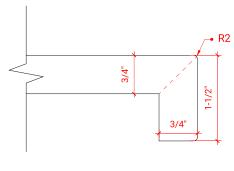
### **INCLUDED**

- Countertop
- Matching Backsplash
- Rectangle Sink

### COUNTERTOP PLAN VIEW



### **EDGE SIDE VIEW**



#### THREE DIMENSIONAL COUNTERTOP VIEW

