ARIEL

M060S




BASE CABINET DIMENSIONS

60" W x 21.5" D x 34.5" H

FEATURES

- Solid wood frame & plywood panels
- Dovetail drawers and joints
- Soft closing doors & drawers


HARDWARE FINISHES



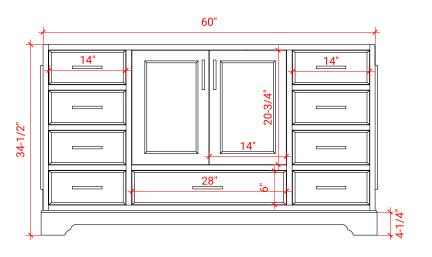
Brushed Nickel Satin Brass

Polished Chrome

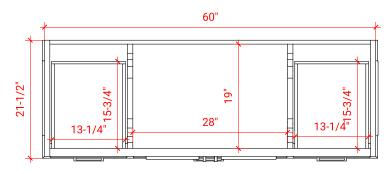
AVAILABLE COLORS

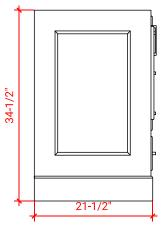


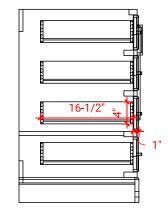
SIDE VIEW



PLAN VIEW







FRONT VIEW

OVERALL DIMENSIONS

61" W x 22" D x 1.5" H

COUNTERTOP OPTIONS



Carrara Marble CW-061S-REC-CT



COUNTERTOP PLAN VIEW

FEATURES

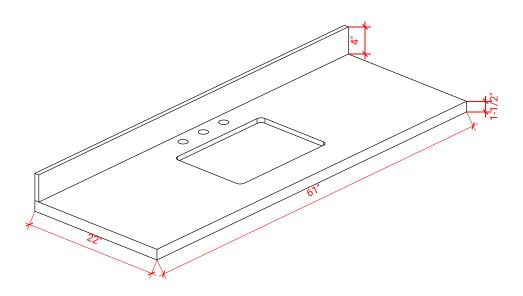
- Solid countertop with mitered edges & seams
- Undermount white rectangular sink
- Pre-drilled for 8" widespread faucet

INCLUDED

- Countertop
- Matching Backsplash
- Rectangle Sink

61"

THREE DIMENSIONAL COUNTERTOP VIEW



www.arielbath.com

EDGE SIDE VIEW